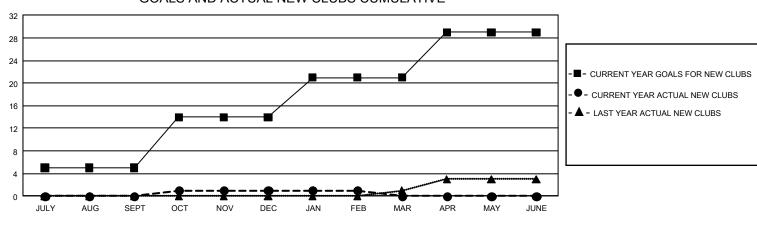


GMT MONTHLY MEMBERSHIP PROGRESS REPORT

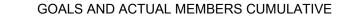
GMT Constitutional Area 1, Group E

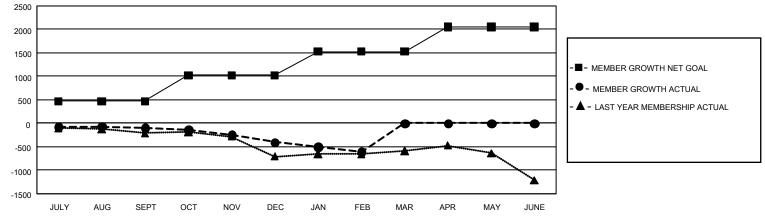
REPORT DOES NOT INCLUDE CLUBS IN UNDISTRICTED AREAS.

Clubs				Members				
RESULTS FOR 2019-2020				RESULTS FOR 2019-2020				
QUARTER	NEW CLUB GOAL	NEW CLUBS	DROPPED CLUBS	QUARTER MEM	BER GROWTH NET GOAL	MEMBER GROWTH ACTUAL	DROPPED MEMBERS ACTUAL (including transfers)	
JULY/AUG/SEPT	15	0	3	JULY/AUG/SEPT	1,407	795	821	
OCT/NOV/DEC	27	1	8	OCT/NOV/DEC	1,656	725	972	
JAN/FEB/MAR	21	0	3	JAN/FEB/MAR	1,527	567	696	
APR/MAY/JUNE	24	0	0	APR/MAY/JUNE	1,557	0	0	









DROPPED CLUBS: 14		647 CLUBS OF 1,219 ADDED 1 OR	GENDER DISTRIBUTION		
		MORE NEW MEMBERS	MALE	MALE 27,120 (74.50%)	
			FEMALE	9,283 (25.50%)	
DROPPED MEMBERS					
DECEASED	367	CLICK HERE FOR CUMULATIVE	TOTAL FAMILY UNIT MEMBERS		6,414
CLUB CANCELLED 66		MEMBERSHIP DATA			
OTHER	2,056		FAMILY MEMBERS PAYING HALF DUES 3,		
TOTAL	2,489				